

Quick Reference Card

Muse™ Human CD4 T Cell Kit

MIM100101

For use in laboratory research studies to determine the CD4 T cell count, total lymphocyte count, and CD4 cell percent of lymphocytes in human whole blood and PBMC samples

CAUTION: This kit should not be used for patient diagnosis or patient management. For Research Use Only; not for use in diagnostic procedures.

Storage Conditions

Store the Muse™ Human CD4 T Cell Cocktail and 1X Assay Buffer BA at 2 to 8°C, protected from light.


Kit Components

- Muse™ Human CD4 T Cell Cocktail (Part No. 4700–1615, 100 tests/vial)
- Human 1X Lysing Solution (Part No. 4700-1620, 100 tests/vial)
- 1X Assay Buffer BA (Part No. 4700-1360, 100 tests/vial)

Materials Recommended

- Muse[™] Cell Analyzer
- Whole blood or PBMC samples
- Micropipettors
- Disposable micropipettor tips
- Microcentrifuge tubes with screw caps, 1.5 mL (VWR Catalog No. 16466-030, or equivalent)
- Vortex mixer

Assay Protocol



 $^{^{\}circ}$ PBMC samples should be in 1X Assay Buffer BA at a concentration of 4 x 10 5 to 2 x 10 7 cells/mL.

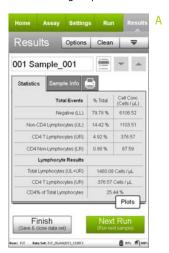
NOTE: A detailed kit user's guide can be found at www.millipore.com/muse.


Expected Results

The Muse™ CD4 T Cell Assay provides results for CD4 T cell lymphocytes, CD4 percent, and total lymphocyte count.

Results for each of the four quadrants are as follows:

- Upper-left quadrant: non-CD4 lymphocytes [lymphocyte(+) and CD4(-)]
- Upper-right quadrant: CD4 T lymphocytes [lymphocyte(+) and CD4(+)]
- Lower-left quadrant: negative cells [lymphocyte(-) and CD4(-)]
- Lower-right quadrant: CD4 non-lymphocytes [lymphocyte(-) and CD4(+)]





Figures A and B. Example Data: Results obtained with the Muse™ Human CD4 T Cell module for adult whole blood stained with the Muse™ Human CD4 T Cell Kit and acquired on the Muse™ Cell Analyzer. Figure A shows results without dot plots, while Figure B shows results with optional dot plots. The statistics show cells/µL in the original sample, population percentages, as well as total lymphocyte count and CD4 T cell percentage of lymphocytes. The first plot in Figure B shows Cell Size vs Lymphocytes and the second plot shows CD4 staining vs Lymphocytes.

The latest version of Muse™ software, which includes all assay modules, as well as the kit user's quide, can be found at www.millipore.com/muse.

Related Products

For Research Use Only; not for use in diagnostic procedures.

Muse™ Human CD8 T Cell Kit - MIM100102

Muse™ Human B Cell Kit - MIM100103

Muse™ Human Lymphocyte CD69 Kit - MIM100104

Muse™ Human Lymphocyte CD25 Kit - MIM100105

Muse™ System Check Kit - MCH100101

Muse[™] Count & Viability Kit (100T) - MCH100102

Muse™ Annexin V & Dead Cell Kit - MCH100105

